# SPECIFICATION FOR APPROVAL

Product	DYNAMIC SPEAKER
Part No.	AS-402083C08-R11T
Customer	
Approval	

Approved By	Checked By	Made By



A & B Components

http://www.speaker-tw.com

1. SPECIFICATION AS-402083C08-R11T

	ITEM SPECIFICATIONS				
01	Туре	Dynamic speaker			
02	Dimension	External diameter 40 x 20 mm			
03	Rated Input Power	1.0 W			
04	Max. Input Power	1.5 W			
05	Impedance	8 ohm ± 15% at 1.5K Hz			
06	Resonance Frequency (Fo)	600 Hz ± 20% at Fo, 1V			
07	Sensitivity (S.P.L.)	81dB(W/m) ± 3 dB	at AV/C 0.8K 1.0K 1.2K 1.6K ⊔→		
		100dB(1.0W/0.1m) ± 3 dB	at AVG 0.8K,1.0K,1.2K,1.6K Hz.		
08	Frequency Range	Fo – 8KHz			
09	Total Harmonics Distortion	Max. 8 % at 1K Hz,1.0W.			
10	Voice Coil	Diameter 13.3 mm			
11	Magnet	Rare earth permanent (Nd-Fe-B) magnet Φ11 x 2 mm			
12	Weight	7.6g ± 0.5g			
13	Appearance	Should not exist any obstacle to be harmful to normal operation; damages, cracks, rusts and distortions, etc.			
14	Operation Test	Must be normal at program source 1.0W			
15	Buzz, Rattle, etc.	Should not be audible at 2.83V sine Wave between Fo to 20KHz			
16	Polarity	When positive voltage is applied to the terminal marked (+), diaphragm should move to the front.			
17	Terminal Strength	Capable of withstand 1kg load for 30 seconds without resulting in any damage or rejection.			
18	Temperature	Operating temperature: -20° $_{\mathbb{C}}$ to +60° $_{\mathbb{C}}$ Storage temperature: -30° $_{\mathbb{C}}$ to +70° $_{\mathbb{C}}$			

## 2. MEASURING METHOD

### 2-1 .Test Condition

#### **STANDARD**

Temperature : 15 ~ 35°C

Relative humidity: 45% ~ 85%,

Atmospheric pressure: 860mbar to 1060mbar.

#### **JUDGEMENT**

Temperature : 20±3°C

Relative humidity: 60% ~ 70%,

Atmospheric pressure: 860mbar to 1060mbar

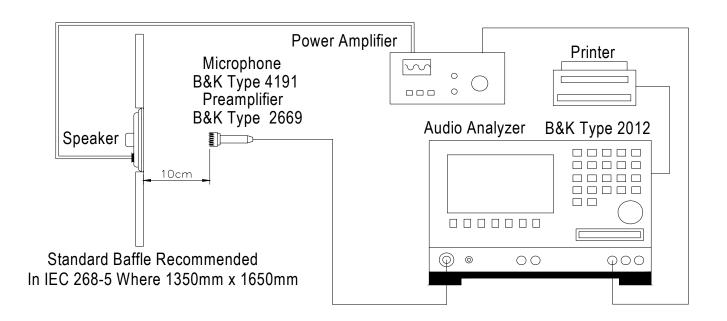
## 2-2 . Standard Test Fixture

1.Input Power: 1.0W(2.83V)

2.Zero Level : -dB 3.Mode : SPEAKER

4.potentiometer Range: 50dB

5.Sweep Time: 0.5sec

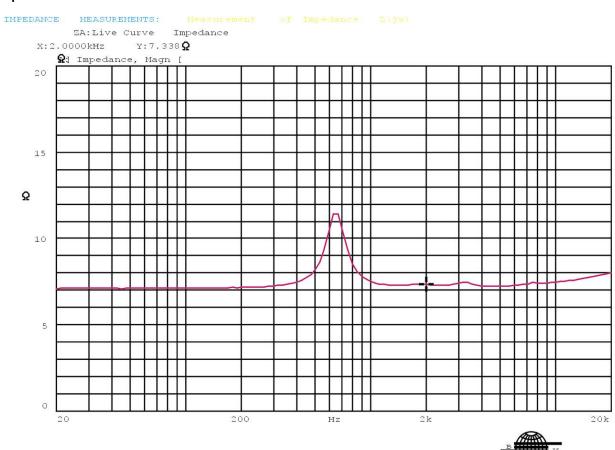


## 2-3. Frequency Response Curve

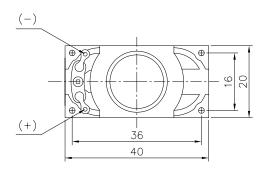


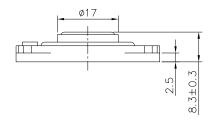
# 2-4. Impedance Curve

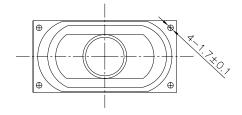
Mode: Z(jw)



REV NO. REVISION NOTE APPROVAL DATE







TITLE:	DYNAMIC SPEAKER		DRAWN:	Richard	03/28/2006	SCALE: 1:1	SHEET:1	OF 1
511/11/110 /61 21111214			DESIGNED.	R & D	DEP.	011116.	mm	
PART NO.	AS-402083C08-R11T	1	CHECKED:			TOLERANCE UNLESS OTHI		CIFIFD:
$\overline{DWG}$ $NO$ .		//	APPROVAL:			ONE PLACE	$DECIMAL \pm$	***
<i>D</i> # 0 170.	DTS-1070		MATERIAL:	****		TWO PLACE DECIMAL ± *** THREE PLACE DECIMAL ± ***		

A & B Components

## 3. RELIABLITY TESTS

Items.		Specifications			
01	High temp. Test	Keep 96 hours at +70°C±3°C and leave 3 hours in normal temperature and then check			
02	Low temp. Test	Keep 96 hours at -30°C±3°C and leave 3 hours in normal temperature and then check			
03	Humidity test	Keep 96 hours at + $60^{\circ}$ C $\pm 3^{\circ}$ C relative humidity 95% and leave 3 hours in normal temperature and then checked.			
04	Temp./Humidity cycle	The part shall be subjected 5 cycles. One cycle shall be 12 hours and consist of;			
		25°C 0.5hr 6hrs 0.5hr 5hrs			
05	Thermal cycle test.	Low temperature: $-30^{\circ}$ C $\pm 3^{\circ}$ C, temperature: $+70^{\circ}$ C $\pm 3^{\circ}$ C, cycle: 1 hour/cycle each, and then keep 5 cycles in a room.			
06	Vibration	10~200~10Hz sin-wave sweep 15min. 5G(constant) X,Y, Z 3 direction. 2 hours each, total 6 hours.			
07	Fix drop test	Fix on jig. Then drop from 152cm height to the concrete floor X,y, z 6 direction. 5 times each, total 30 times.			
08	Free drop test	Free drop from 100cm height to the concrete floor X,y, z 6 direction. 1 times each, total 6 times.			
09	Load test	Rated Power white noise is applied for 96 hours			
10	Max Power test	Max power 1 min on – 2 min off 10 cycles.			
11	Terminal strength test	Capable of withstand 1kg load for 30 seconds without resulting in any damage or rejection.			
<b>ICRI</b>	CRITERION:				

After these test, the change of S.P.L shall be within  $\pm 3$  dB.

## **SOLDERING CONDITION**

Recommend using constant branding iron in 30W, and in temperature range 350±10°C Soldering time 2 seconds.