SPECIFICATION FOR APPROVAL

Product	DYNAMIC SPEAKER
Part No.	AS-3049A16-B3T
Customer	
Approval	

Approved By	Checked By	Made By



A & B Components

http://www.speaker-tw.com

1.SPECIFICATION AS-3049A16-B3T

	ITEM	SPECIFICATIONS			
01	Туре	Dynamic speaker			
02	Dimension	External diameter 30 mm			
03	Rated Input Power	0.3W (Long Time)			
04	Max. Input Power	0.5W (Short Time)			
05	Impedance	16 ohm ± 15% at 1500Hz.			
06	Resonance Frequency (Fo)	550Hz ± 20% at Fo, 1V			
07	Sensitivity (S.P.L.)	89dB(0.1W/0.1m) ± 3 dB	at AVE 0.8 ~1.5KHz.		
07		92dB (0.3W / 0.1m) ± 3 dB	at AVE 0.0 ~ 1.5KHz.		
08	Frequency Range	Fo – 20KHz			
09	Total Harmonics Distortion	Max 8 % at 1 KHz,0.3W.			
10	Voice Coil	Diameter 10.0 mm			
11	Magnet	Rare earth permanent (Nd-Fe-B) magnet Φ9.5 x 1.5 mm			
12	Weight	5.8g ± 15%g			
13	Appearance	Should not exist any obstacle to be harmful to normal operation; damages, cracks, rusts and distortions, etc.			
14	Operation Test	Must be normal at program source – 0.3W			
15	Buzz, Rattle, etc.	Should not be audible at 2.2V sine Wave between Fo to 20KHz			
16	Polarity	When positive voltage is applied to the terminal marked (+), diaphragm should move to the front.			
17	Terminal Strength	Capable of withstand 1kg load for 30 seconds without resulting in any damage or rejection.			
18	Temperature	Operating temperature: -20 $^{\circ}_{\circ}$ to +60 $^{\circ}_{\circ}$ Storage temperature: -30 $^{\circ}_{\circ}$ to +70 $^{\circ}_{\circ}$			

1. MEASURING METHOD

2-1 .Test Condition

STANDARD

Temperature : 15 ~ 35°C

Relative humidity: 45% ~ 85%,

Atmospheric pressure: 860mbar to 1060mbar.

JUDGEMENT

Temperature : 20±3°C

Relative humidity: 60% ~ 70%,

Atmospheric pressure: 860mbar to 1060mbar

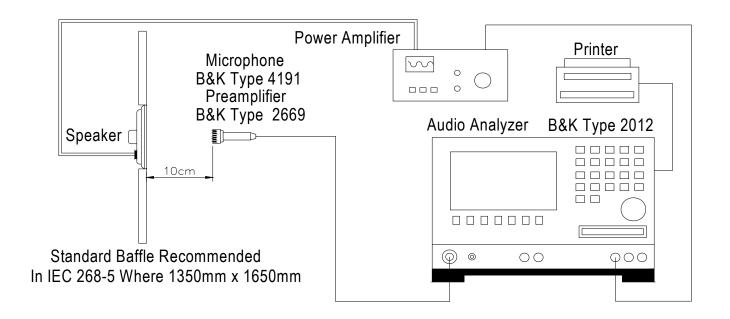
2-2 . Standard Test Fixture

1.Input Power: 0.3W (2.2V)

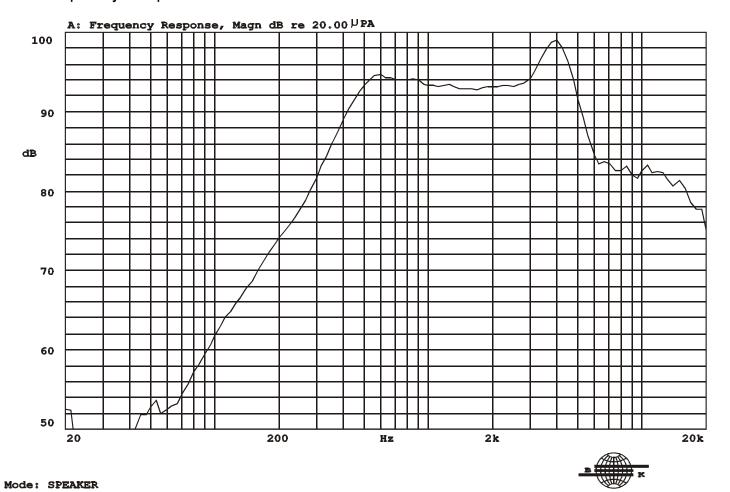
2.Zero Level : -dB 3.Mode : SPEAKER

4.potentiometer Range: 50dB

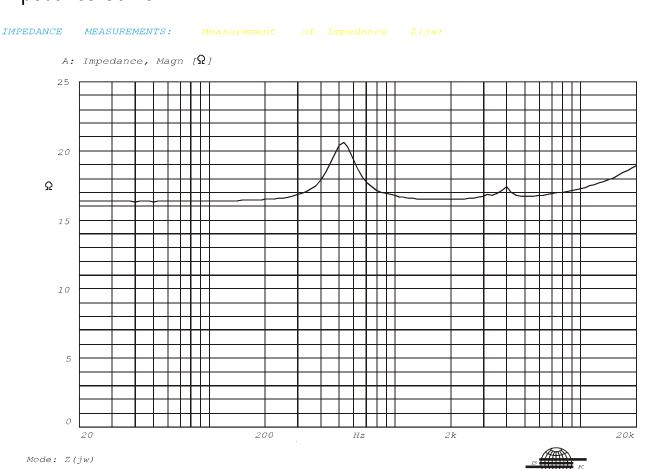
5.Sweep Time: 0.5sec

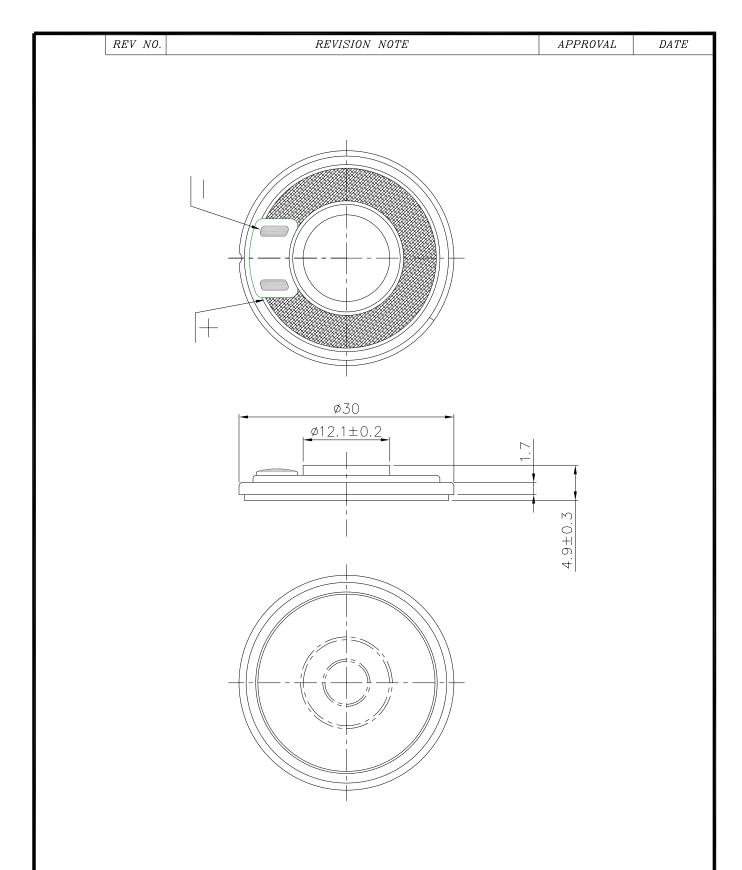


2-3. Frequency Response Curve



2-4. Impedance Curve





TITLE:	DYNAMIC SPEAKER)	DRAWN:	Richard	2006/06/10	SCALE:	***	SHEET	: 1 oj	f 1
			DESIGNED: R&D DEP.		UNITS: mm					
PART NO.	AS-3049A16-B3T	1	CHECKED:			TOLERA			nar	1100
		- /	APPROVAL:	•		UNLESS ONE PL		ECIMAL ±		
DWG NO .	DSE-1078	REV	MATERIAL:	*****		TWO PLACE DECIMAL ± *** THREE PLACE DECIMAL ± ***				
	2,22 .0.0	1027	MATERIAL.			INKEE	PLACE	DECIMAL		

A & B Components

2. RELIABLITY TESTS

Items.		Specifications			
01	High temp. Test	Keep 96 hours at +70 $^{\circ}$ C $\pm 3^{\circ}$ C and leave 3 hours in normal temperature and then check			
02	Low temp. Test	Keep 96 hours at -30°C \pm 3°C and leave 3 hours in normal temperature and then check			
03	Humidity test	Keep 96 hours at + 60° C $\pm 3^{\circ}$ C relative humidity 95% and leave 3 hours in normal temperature and then checked.			
04	Temp./Humidity cycle	The part shall be subjected 5 cycles. One cycle shall be 12 hours and consist of; 90 ~ 95 % RH 25'C 0.5hr 6hrs 0.5hr 5hrs			
05	Thermal cycle test.	Low temperature: $-30^{\circ}\text{C} \pm 3^{\circ}\text{C}$, temperature: $+70^{\circ}\text{C} \pm 3^{\circ}\text{C}$, cycle: 1 hour/cycle each, and then keep 5 cycles in a room.			
06	Vibration	10~200~10Hz sin-wave sweep 15min. 5G(constant) X,Y, Z 3 direction. 2 hours each, total 6 hours.			
07	Fix drop test	Fix on jig. Then drop from 152cm height to the concrete floor X,y, z 6 direction. 5 times each, total 30 times.			
08	Free drop test	Free drop from 100cm height to the concrete floor X,y, z 6 direction. 1 times each, total 6 times.			
09	Rated Power test	Rated Power white noise is applied for 96 hours			
10	Max Power test	Max power 1 min on – 2 min off 10 cycles.			
11	Terminal strength test	Capable of withstand 1kg load for 30 seconds without resulting in any damage or rejection.			

Criterion:

After these test , the change of S.P.L shall be within ± 3 dB .